Thermoelastic Behavior of Nanoparticulate BN/AA5050 Alloy Metal Matrix Composites

Chennakesava R Alavala

Abstract— The present work was proposed to predict thermoelastic behavior of AA5050/boron nitride nanoparticle metal matrix composites. BN has excellent thermal and chemical stability. The RVE models were used to evaluate thermo-elastic behavior. The stiffness of AA5050/boron nitride nanoparticle metal matrix composites decreased with increases in the loading of BN nanoparticles. The stiffness was raised steeply at 100°C which is very interesting phenomena to be scientifically. A higher modulus characteristically indicates that the material is harder to deform.

Index Terms— AA5050 alloy, boron nitride, RVE model, thermoelastic, finite element analysis.

I. INTRODUCTION

Nanoparticle reinforced metal matrix composites are of concern for a diversity of industrial applications due to their higher stiffness and strength than the matrix alloys [1]. Aluminum alloy metal matrix composites [2] were fabricated by reinforcing with nanoparticulates of stronger and stiffer material such as silicon carbide [3, 4], boron carbide [5], alumina [6, 7], aluminum nitride [8], alumina trihydrate [9] or carbon [10]. Thermal decomposition kinetics and interaction of thermal energy between particulate and matrix are crucial for high temperature applications of metal matrix composites [11-13]. Boron nitride (BN) has excellent thermal and chemical stability. Boron nitride has potential use in nanotechnology for high temperature applications.

The present work was designed to examine the thermoelastic behavior of nanoparticulate BN/AA5050 alloy matrix composites. Finite element analysis (FEA) was implemented to measure the local response of the material using representative volume element (RVE) reinforced by a single particle subjected to hydrostatic and isothermal loading.

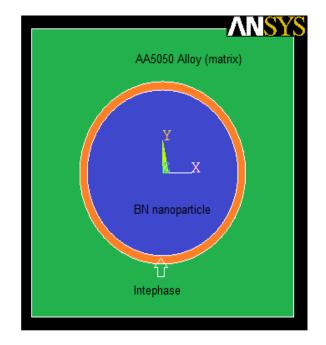
II. MATERIAL AND METHODS

The matrix material was AA5050 alloy. The reinforcement nanoparticulate was BN of average size 100nm. The mechanical properties of materials used in the current work are given in table 1. The volume fractions of BN nanoparticles were 20% and 30%.

In this investigation, a square RVE (Fig. 1) was used to understand the thermo-elastic (compressive) behavior AA5050/ BN nanocomposites. The matrix and nanoparticle were discretized with PLANE183. The interphase between nanoparticle and matrix was discretized with CONTACT172 element [14]. Both uniform thermal and hydrostatic pressure loads were applied simultaneously on the RVE model.

Table 1. Mechanical properties of AA5050 matrix and BN

nanoparticles.		
Property	AA5050	BN
Density, g/cc	2.69	2.29
Elastic modulus, GPa	68.9	100
Ultimate tensile strength, MPa	145	83.3
Poisson's ratio	0.33	0.27
CTE, μm/m-°C	21.8	6.0
Thermal Conductivity, W/m-K	193.0	52.0
Specific heat, J/kg-K	900	1150





III. RESULTS AND DISCUSSION

The finite element analysis (FEA) was carried out at 0° C to 300° C. The hydrostatic pressure and isothermal loads were applied on RVE models to explore thermo-elastic compressive behavior of AA5050/BN nanoparticulate composites.

A. Micromechanics of thermo-elastic behavior

Thermo-elastic strains as a function of temperature are showed in Fig. 2. The increase of temperature increased the compressive strains along the load direction. The positive nature was due to the dominant role of thermal strains over the elastic strains. The thermal conductivity and CTE of matrix alloy are nearly four times those of BN nanoparticle. Along the transverse direction, the tensile strains were also increased with increase of temperature.

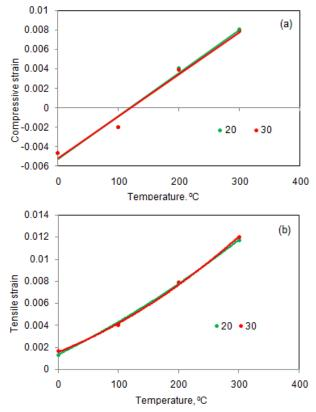


Fig. 2 Influence of temperature on thermoelastic strain.

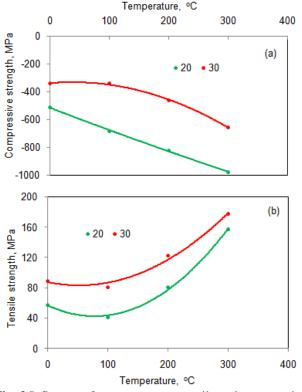


Fig. 3 Influence of temperature on tensile and compressive stresses of AA5050/BN composites.

Tensile and compressive strengths as a function of temperature are depicted in Fig. 3. The compressive strength decreased with the increase of temperature as showed in Fig. 3(a). The compressive strength deteriorated with increase in the volume fraction of BN. High compressive stresses were induced in the composites having 20% BN nanoparticles. The

tensile strength increased with increase of temperature from 0° C to 300° C (Fig. 3(b)).

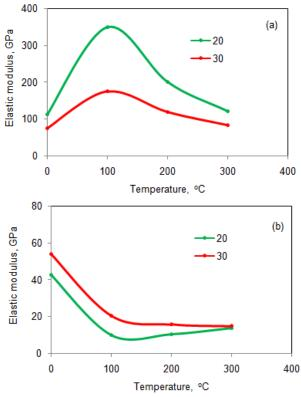
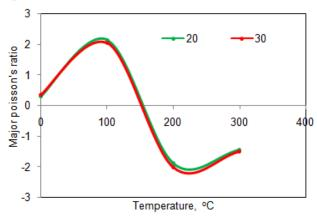
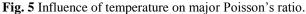


Fig. 4 Influence of temperature on elastic modulus: (a) E_x and (b) E_y .

The compressive elastic modulus increased initially with the increase of temperature as showed in Fig. 4(a) and later on from 100°C it decreased with increase of temperature. The BN nanoparticles are very stiffer to undergo deformation under compressive loading below 100°C. The tensile elastic modulus decreased with increase of temperature (Fig. 4(b)). This phenomenon is also confirmed with the variation of major Poisson's ratio with the temperature (Fig. 5). A higher modulus indicates that the AA5050 matrix was no longer to carry hydrostatic and thermal loads. Because of load transferred from matrix to BN nanoparticles, very large hydrostatic force was required for small deformation of BN [15].

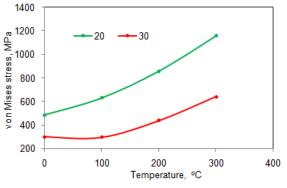




B. Fracture behavior

Fig. 6 describes the von Mises stress induced in the

composites. The von Mises stress increased with the increase of temperature from 0°C to 300°C. The von Mises stress was higher in the composites having 20% BN nanoparticles than that in the composites consisting of 30% BN. Only interphase was ruptured in the case of AA5050/10% BN composites while both BN nanoparticle and interphase were fractured in the case of AA5050/30% BN composites (Fig. 7).



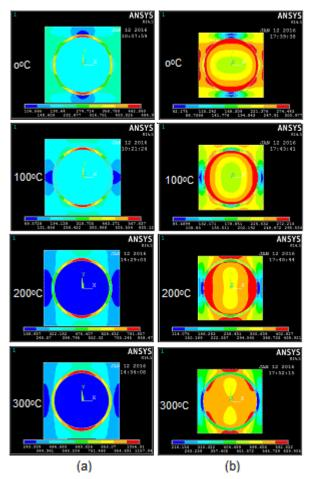


Figure 6: Influence of temperature on von Mises stress.

Fig. 7 Raster images of von Mises stress of AA5050/BN composites.

IV. CONCLUSIONS

The thermoelastic strains increased with the increase of temperature. The compressive strength decreased with the increase of temperature. Interestingly, the stiffness was high at 100° C for AA5050/BN nanoparticulate metal matrix composites.

REFERENCES

- [1] T.W. Clyne and P.J. Withers, "An introduction to metal matrix composites," Cambridge: Cambridge University Press, 1993.
- [2] A. C. Reddy and Essa Zitoun, "Matrix al-alloys for alumina particle reinforced metal matrix composites," Indian Foundry Journal, vol.55, no.01, 2009, pp.12-16.
- [3] A. C. Reddy, "Tensile properties and fracture behavior of 6063/SiCP metal matrix composites fabricated by investment casting process," International Journal of Mechanical Engineering and Materials Sciences, vol.03, no.01, 2010, pp.73-78.
- [4] D. P. Myriounis, S. T. Hasan, and T. E. Matikas, "Microdeformation behaviour of Al-SiC metal matrix composites," Composite Interfaces, vol. 15, no. 5, 2008, pp. 495-514.
- [5] A. C. Reddy, "Estimation of Thermoelastic Behavior of Three-phase: AA1100/Ni-Coated Boron Carbide Nanoparticle Metal Matrix Composites," International Journal of Scientific & Engineering Research, vol. 6, no. 10, 2015, pp. 662-667.
- [6] A. C. Reddy, "Cause and Catastrophe of Strengthening Mechanisms in 6061/Al₂O₃ Composites Prepared by Stir Casting Process and Validation Using FEA," International Journal of Science and Research, vol. 04, no.02, 2015, pp. 1272-1281.
- [7] A. Borbély, H. Biermenn, O. Hartmann, J. Y. Buffière, "The influence of the free surface on the fracture of alumina particles in an Al-Al₂O₃ metal-matrix composite," Comput. Mater. Sci. vol.26, 2003, pp. 183-188.
- [8] A. C. Reddy, "Influence of Interphase on Tensile Behavior of Strain Hardened AA1100/AlN Nanocomposites Using RVE Models and Experimental Validation," International Journal of Engineering, Science and Technology, vol. 7, no. 7, 2015, pp. 239-250.
- [9] A. C. Reddy, "Studies on fracture behavior of brittle matrix and alumina trihydrate particulate composites," Indian Journal of Engineering & Materials Sciences, vol.09, no.05, 2002, pp.365-368.
- [10] A. C. Reddy, "Analysis of the relationship between the interface structure and the strength of carbon-aluminum composites," NATCON-ME, Bangalore, 13-14th March 2004, pp.61-62.
- [11] A. C. Reddy, "Experimental Evaluation of Elastic Lattice Strains in the Discontinuously SiC Reinforced Al-alloy Composites," National Conference on Emerging Trends in Mechanical Engineering, Nagapur, 05-06th February 2004, Paper No. e-TIME/110/E-07.
- [12] A. C. Reddy, "Influence of strain rate and temperature on superplastic behavior of sinter forged Al6061/SiC metal matrix composites," International Journal of Engineering Research & Technology, vol.04, no.02, 2011, pp.189-198.
- [13] A. C. Reddy and B. Kotiveerachari, "Influence of microstructural changes caused by ageing on wear behaviour of Al6061/SiC composites," Journal of Metallurgy & Materials Science, vol. 53, pp. 01, 2011, pp. 31-39.
- [14] C. R. Alavala, "Finite Element Methods: Basic Concepts and Applications," PHI Learning Pvt. Ltd., New Delhi, 2008.
- [15] P. V. Makarov, S. Schmauder, O. I. Cherepanov, et al., "Simulation of elastic plastic deformation and fracture of materials at micro-, mesoand macrolevels," Theor. Appl. Frac. Mech. Vol.37, 2001, pp. 183-244.



Dr. Chennakesava R Alavala, B.E., M.E (prod). M.Tech (CAD/CAM)., Ph.D (prod)., Ph.D (CAD/CAM) is a Professor in Mechanical Engineering, Jawaharlal Nehru Technological University, Hyderabad. The author has published 304 technical papers worldwide. He is the recipient of best paper awards ten times. He is recipient of Best Teacher Award from the Telangana State. India. He has successfully completed several R&D

and consultancy projects. He has guided 21 Research Scholars for their Ph.D and 36 Postgraduate Students for their M.Tech. He is a Governing Body Member for several Engineering Colleges in Telangana. He is also editorial member of Journal of Manufacturing Engineering. He is author of books namely: FEA, Computer Graphics, CAD/CAM, Fuzzy Logic and Neural Networks, and Instrumentation and Controls. Number of citations are 1056. I-10 and H indices are, respectively, 36 and 25. The total impact factors are 323.401.His research interests include Fuzzy Logic, Neural Networks, Genetic Algorithms, Finite Element Methods, CAD/CAM, Robotics and Characterization of Composite Materials and Manufacturing Technologies.